

Sumner Manufacturing Co., Inc.






### All New 2-Ton Aluminum Gantry




### **Innovative Mast Height Adjustment**




Adjust mast lifting handle with plunger pin to comfortable lifting position



Chain hoist not included




Lift mast and remove quick-action mast locking pin – no bolts!



When lifting handle is next to frame, mast holes are aligned for locking pin

Adjust height in 6" (15 cm) increments

### GHZT UNIQUE FEATURES



A-frame legs lock in closed position – no bolts



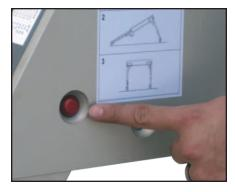
A-Frame legs lock in closed or opened position



Tool-free A-Frame operation ... with instructions tube



8" caster with foot brake & four 90 degree locking positions



Push button leg lock release & locking



No pinch points – spacer prevents pinched fingers



Casters can be locked at 90 degree angle for easy transport



Beam span adjustment on 10 ft (3 m) lengths & longer


## GANTRY ASSEMBLY

The Sumner GH2T Gantry can be assembled in minutes with just two people and two wrenches. The leverage design eliminates the need for fork lifts or other lifting devices. The all aluminum frame resists corrosion and is light weight.












Attach
with
one
bolt to
each
"A"
frame







S Raise one frame





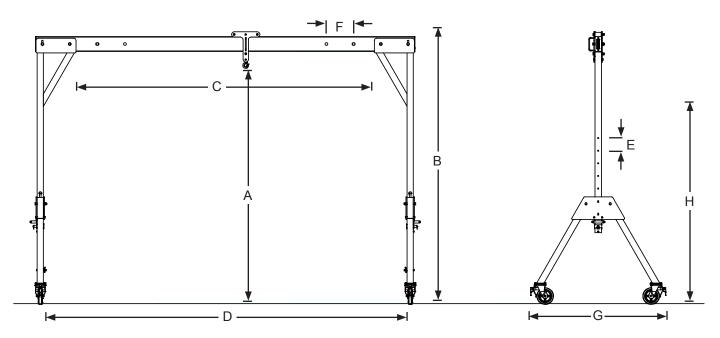


Raise
2nd "A"
frame





## **GH2T Gantry Lift Dimensions**



		Α	В	С	D	E	F	G	Н
Part No.	Gantry Model	Max/Min Height To Lifting Eye	Max Height To Top Of Trolley	Max Working Span	Span Between Wheels	Height Adjust- ment	Span Adjustment*	Max Width Of "A" Frame	Stored Height of "A" Frame
785100	GH2T-15 (15' Beam)		128.5" (326.39 cm)	142" (360.68 cm)	15' 1" (459.74 cm)	6" (15.24 cm)	13" (33.02 cm)	60.625" (153.98 cm)	100" (254 cm)
785101	GH2T-12 (12' Beam)			106" (269.24 cm)	12' (365.76 cm)				
785102	GH2T-10 (10' Beam)			82" (208.28 cm)	10' (304.8 cm)				
785103	GH2T-8 (8' Beam)			58" (147.32 cm)	8' (243.84 cm)				

GH2T Gantry comes with 2 A-Frames with 8" casters, Trolley, Cross Beam and attaching hardware.

\*15" beam has 3 adjustment positions. 8" beam has none.



Gantry	antry		Weight		Beam	Wei	ight
Part No.	Gantry Model	lbs	kg	Part No.	Model	lbs	kg
785100	GH2T-15 (15' Beam)	323.0	146.5	785150	15'	82.0	37.1
785101	GH2T-12 (12' Beam)	307.0	139.2	785151	12'	65.6	29.7
785102	GH2T-10 (10' Beam)	296.0	134.2	785152	10'	54.7	24.8
785103	GH2T-8 (8' Beam)	285.0	129.2	785153	8'	47.7	21.6



Large positioning handle on trolley



#### Sumner Canada

75 Saltsman Drive, Unit 5 Cambridge, Ontario N3H 4R7 Ph: 519-653-5300 Fax: 519-653-5305

#### Sumner U.K.

Unit 3 Kempton Road Keytec 7 Business Park Pershore, Worcestershire, WR10 2TA Ph: (44) 01386 556278 Fax: (44) 01386 556776

#### **Sumner Netherlands**

Midden Engweg 21 NL-3882TS Putten Ph: (31) 0 85 489 0284

# Sumner Manufacturing Co., Inc.

www.sumner.com

#### Sumner - U.S.

7514 Alabonson Road Houston, TX 77088 Ph: 281-999-6900 Fax: 281-999-6966

#### **DISTRIBUTED BY:**

Set screw holds trolley in place