QAS 25-45 ID T4F

Mobile Generator



Standard Scope of Supply

The Atlas Copco QAS 25 & QAS 45 ID T4F generators are prime power, multi-voltage, sound attenuated, mobile generators. They are powered by an Isuzu Tier 4 Final, liquid-cooled, four cylinder diesel engine.

The units consist of an alternator, diesel engine, cooling system, electrical distribution and control systems - all enclosed within a sound attenuated enclosure fabricated from powder coated galvanealed steel.

A broad range of undercarriage formats and options are available.

Special attention has been given to the overall product quality, user friendliness, ease of serviceability, and economical operation to ensure best in class total cost of ownership.

Available Models

QAS 25 ID	Multiple voltage – 25kVA prime power – Isuzu engine
QAS 45 ID	Multiple voltage – 45kVA prime power – Isuzu engine

Standard Features

- Compact, sound attenuated, corrosion resistant enclosure with single point lifting and 110% fluid containment
- Available as a skid mounted unit with forklift pockets, or on a single axle trailer
- Heavy Duty alternator with AREP excitation and marine grade protection
- "DeepSea" controller
- Single side servicing with long run filters and 500 hour service intervals
- Extremely reliable and durable Isuzu 4LE engine with EGR & DOC after-treatment and limited 5 year limited warranty
- Identical enclosures and maintenance points between both models
- Emergency Stop
- Remote Start / Stop

Benefits

- Extremely durable and environmentally sensitive, designed to be used for everything from the oil patch to special event power
- Versatility, giving you the flexibility to match your machine to the correct application
- Start-up power for the most demanding sites with 300% over load starting capabilities
- Reliable and intuitive controls for ease of use and diagnostic capabilities
- Heavy duty oil, air and fuel filters extend the maintenance interval to 500 hours for reduced total cost of ownership
- Reduces maintenance costs with long intervals easy access for mechanics
- Proven engine platform with high reliability, a simple maintenance free Diesel Oxidization Catalyst only after treatment
- Reduces stock of service kits and inventory of parts with rental ROI kept in mind
- External, recessed emergency stop for increased safety
- Allows connection as a critical back-up unit via a 2 wire dry contact connection in the distribution panel



Technical Data¹

Generator	Units	QAS 25 ID	QAS 45 ID	
Rated Prime Power 3Ø	kW / kVA	20/25	36/45	
Rated Standby Power 3Ø	kW / kVA	22/28	40/50	
3Ø Power Factor		0	.8	
3Ø Voltage In 480V Switch Position (Series Star w/ Neutral)	V	480\	//277	
Amp Capacity @ 480V	А	30	54	
3Ø Voltage In 240-208V Switch Position (Parallel Star w/ Neutral)	V	240YY/13	9-208YY	
Amp Capacity @ 240V	А	60	108	
Amp Capacity @ 208V	А	60	125	
Rated Prime Power 1Ø	kW / kVA	16/16	27/27	
1Ø Power Factor		1.0		
1Ø Voltage In 120-240V Switch Position (Zig-Zag)	V	240/120		
Amp Capacity @ 240V	Α	67	90	
Amp Capacity @ 120V	А	67 x 2	90 x 2	
Alternator (4 Pole, 12 Wire)	Leroy Somer	LSA 40 M5	LSA 42.3 S5	
Excitation		AREP		
Automatic Voltage Regulator (+/- 0.5%)	Leroy Somer	R438		
Insulation		Class H		
Frequency	Hz	60	60	
Main Breaker - Shunt Trip	А	63	125	
Power Distribution – Terminal Board		5 Wire (L1, L2,	L3, N, Ground)	
Terminal Board Connections		Bare Wire Terminals		
Maximum Terminal Cable Size		350MCM		
Convenience Receptacles ²		2 x NEMA 5-20R & 2 x 125/250V 50A CS6364		

Engine	Units	QAS 25 ID	QAS 45 ID		
Model	Isuzu	4LE2T	4LE2X		
US EPA Family		ESZXL02.2ZTB	ESZXL02.2PXB		
US EPA Tier		Tier 4 Final			
Displacement	L	2.	18		
Cylinders	#	•	4		
Continuous Engine Power Output	HP (kW)	31.5 (23.5)	59 (44)		
Gross Engine Power Output	HP (kW)	40 (30)	66 (49)		
Rated Speed	RPM	1800			
Engine Control		E	CU		
Aspiration		Turbocharged	Turbo w/ Intercooler		
Engine oil capacity ³	US Gal (L)	1.9 (7.2)			
Engine coolant capacity	US Gal (L)	3 (11.4)	2.11 (8)		
Maximum Ambient Temperature (@ Sea Level) ⁴	°F (°C)	122	(50)		
Minimum Starting Temperature (Without cold weather options)	°F (°C)	14 (-10)	14 (-10)		
Minimum Starting Temperature (With cold weather kit) ⁵	°F (°C)	TBA	TBA		
Electrical System (Negative Ground)	V	12	12		
Engine Alternator Output	Α	50	50		
Battery Capacity (Cold Cranking Amps)	Α	650	650		
Sound Pressure Level @ 23'(7 m) @ 75% Load ⁶	dB(A)	67	66		

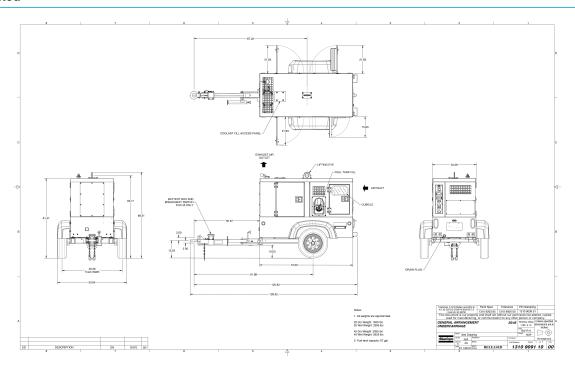
Fuel System	Units	QAS 25 ID	QAS 45 ID
Fuel Consumption @ 25% load	US Gal/hr (L/hr)	0.7 (2.6)	1.2 (4.6)
Fuel Consumption @ 50% load	US Gal/hr (L/hr)	1.0 (3.8)	1.8 (6.9)
Fuel Consumption @ 75% load	US Gal/hr (L/hr)	1.4 (5.3)	2.15 (8.1)
Fuel Consumption @ 100% load	US Gal/hr (L/hr)	1.6 (6.1)	2.76 (10.4)
Fuel Type		Ultra Low Sulfur Diesel ONLY ⁷	
Fuel Tank Capacity	US Gal (L)	73 (274)
Fuel Autonomy @ 75% load ⁸	Hr	46.6	30

- 1 All ratings are at a reference condition of 0' altitude and 20°C (72°F)
 2 Please see receptacle voltage configuration in Power Distribution section on page #5
- 3 Engine oil to meet CJ-4 (low ash oil)
- 4 Please see "Derate Table" for altitude and temperature calculations on page #4
- 5 Cold start option comes with 120V block heater and 0W40 synthetic engine oil
- 6 Measured in accordance with ISO 2151 under free field conditions @ 7m distance
- 7 Engine and emissions require the use of Ultra Low Sulfur Diesel in accordance to ASTM-D975 Grade No.1-D S15 & No.2-D S15
- 8 Based on 90% volume of fuel tank

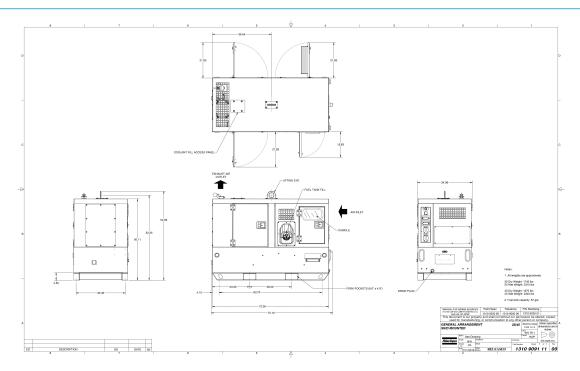


Dimensions

Trailer Mounted



Skid Mounted



Weight - Wet (ready to operate)	Units	QAS25 ID	QAS45 ID	
Trailer Mounted	lbs (Kg)	2,396 (1,086)	2,625 (1,191	
Skid Mounted	lbs (Kg)	2,290 (1,040)	2,440 (1,109)	
Dimensions				
Trailer Mounted (L x W x H)	Inches	129.5 x	54 x 66	
Skid Mounted (L x W x H)	Inches	75 x 34 x 55		



Principle Data

Alternator

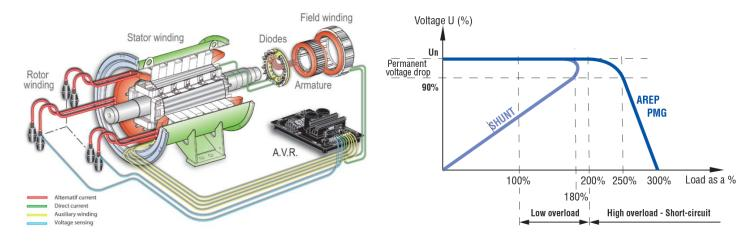
The Leroy Somer LSA alternators are designed for heavy duty continuous applications, with marine winding protection and Leroy Somer's AREP excitation system.

- AREP Excitation for superior motor starting capabilities
- Marine grade (relative humidity >95%) protection
- External multi-voltage selector switch (3 position)
- 4 pole brushless design with single bearing, Class H insulation and IP23 rating
- Voltage regulation +/- 0.5%
- Full Load acceptance of prime power rating

The AREP system uses 2 independent auxiliary windings located in the main stator to send supply voltage to the AVR:

- The voltage delivered by the first auxiliary winding H1 is proportional to the alternator output voltage (shunt characteristic).
- The voltage delivered by the second auxiliary winding H3 is proportional to the current drawn by the alternator and is a function of the applied load (compound characteristic booster effect).
- The resulting phase-to-phase voltage supplies power to the AVR.

This power supply to the AVR power circuit is independent of the voltage sensing measured on the alternator output terminals. Therefore, the excitation current delivered by the AVR to the alternator exciter is independent of any voltage distortions (harmonics) due to the load. The AREP system gives the alternator a high overload capacity (load impact or starting electric motors) and a short-circuit capability (300% - 10 s) in order to provide discriminating protection: the alternator with AREP excitation is shorter than the one with PMG excitation. It is particularly suitable for demanding applications.



Performance @ Altitude and High Ambient Conditions

When using at altitude and high ambient conditions the engine and alternator will de-rate as per chart below.

	Temperature °C (°F)										
Height m (Feet)	0 (32)	5 (41)	10 (50)	15 (59)	20 (68)	25 (77)	30 (86)	35 (95)	40 (104)	45 (113)	50 (122)
0	100%	100%	100%	100%	100%	100%	100%	100%	100%	100%	100%
500 (1640)	100%	100%	100%	100%	100%	100%	100%	100%	100%	97%	94%
1000 (3280)	100%	100%	100%	100%	100%	100%	100%	100%	100%	97%	94%
1500 (4921)	100%	100%	100%	100%	100%	100%	100%	99%	97%	94%	91%
2000 (6561)	100%	100%	100%	100%	100%	98%	97%	95%	94%	91%	88%
2500 (8202)	100%	100%	100%	100%	100%	95%	94%	92%	91%	88%	86%
3000 (9842)	100%	100%	100%	100%	100%	91%	90%	88%	87%	84%	82%
3500 (11,482)	100%	100%	100%	100%	94%	88%	84%	81%	80%	78%	77%
4000 (13,123)	75%	75%	75%	75%	75%	75%	75%	75%	75%	75%	75%



Power Distribution

The main power is connected from the alternator through a 3 position voltage selector switch to the main power cubicle. The cubicle incorporates all power distribution, controls, sensing and protection devises.

- √ 3 position Voltage Selector Switch (VSS)
- ✓ Current transformer x 3 (1 each leg)
- ✓ Single main breaker w/shunt trip
- ✓ Individual breakers for each receptacle
- Convenience receptacles located on outside of unit for easy access
- Terminal board for hard wiring
- Cam-Lock external quick connect (available as option)
- External emergency stop switch (recessed)
- Neutral bonded to Ground with a removable bonding link accessible in the control cubicle

Please refer to the chart below for power distribution and voltages. NOTE: All voltages below are subject to change, depending on set point of "Fine Voltage Adjustment" potentiometer and Voltage Selector Switch.

		120V Receptacle NEMA 20-5R	125/250V Receptacle CS6364	Terminal Board
Fine Voltage Adjustment ↓	Voltage Selector Switch Position ↓			L1 L2 L3 N (#)
\bigcirc	240/120V 1Ø	120V	240/120V	240
	240/139V 3Ø	139V	240/139V	240 240 139 240 139
	240/139 v 3Ø	120V	208/120V	208 208 208 120 120
\bigcirc	480V 3Ø	139V	240/139V	480 480 480 277 277 277

All voltages are adjustable with the "Fine Voltage Adjustment" potentiometer located on the control panel. Therefore voltage
may be different then what is shown in the above table. All voltages should be verified before connection to the unit.



Controller

The QAS25 and QAS45 comes equipped with a DeepSea 4510 control module. This is a fully diagnostic ECU controller with large 3" display, that is intuitive and easy to operate with all functions conveniently at your fingertips. The controller also manages the engine ECU operating system, and a number of safety warnings and shut downs on various parameters (listed below).

The controller is powered by a main On/Off switch located next to unit.

DeepSea 4510 Controller Functionality:

- Home Page (displayed while running, scrolling every 3seconds)
 - Generator voltage (ph-ph)
- Generator Page
 - ✓ Generator voltage (ph-N)
 - ✓ Generator voltage (ph-ph)
 - ✓ Generator frequency
- Load Page
 - ✓ Generator current (A)
 - ✓ Load ph-N (kW)
 - ✓ Total load (kW)
 - ✓ Load ph-N (kVA)
 - ✓ Total Load (kVA)
 - ✓ Load ph-N (kVAr)
 - ✓ Total Load (kVAr)
 - ✓ Power factor ph-N
 - ✓ Power factor average
 - ✓ Accumulated load (kWh, kVAh, kVArh)
- Event Page
 - Displays the last 15 events
- Remote Start/Stop
 - Automatic start stop via 2 wire dry contact connection



- Operational Buttons
 - Start button
 - Stop button
 - Automatic mode (external remote start)
 - Up/Down arrows
- Info Page
 - Model number
 - USB identification number
 - ✓ Configured engine type
 - ✓ Module's date and time
 - Scheduler setting
- Engine Page
 - Engine speed
 - Oil pressure
 - ✓ Coolant temperature
 - ✓ Fuel level
 - Engine battery voltage
 - Engine run time
 - ✓ Engine Maintenance due Oil (if configured)
 - ✓ Engine Maintenance due Air (if configured)
 - ✓ Engine Maintenance due Fuel (if configured)
- Engine DTC Page
 - This page contains any active Diagnostic Trouble Codes that the engine ECU is currently generating. These alarms are conditions detected by the engine ECU and displayed on the DSE controller.



Engine

Isuzu 4LE2

Isuzu 4LE2 Tier 4 Final, turbo charged, intercooled (QAS 45 only), four-cylinder, liquid-cooled diesel engine provides ample power to operate the generator continuously at full-load.

Meets all US EPA, CARB and Environment Canada exhaust legislations with Tier 4 Final compliance. The engine utilizes a Diesel Oxidation Catalyst (DOC) to meet Tier 4 Final emissions. All functionality of the engine is controlled automatically on the DeepSea 4510 controller.

The engine has the capability to start the generator at 14°F (-10°C) with standard glow-plug aid.

The 73 Gal (274L) fuel tank is sufficiently sized to operate the unit at full-load condition for long run times (see chart on page 2 for specifications).

The engine operates on a 12V negative ground electrical system with a 35A charging alternator.

The cooling system is suitably designed for continuous operation in ambient conditions up to 122°F (50°C), with canopy door closed.

Fuel System

A large 73 US Gal (274L) steel fuel tank provides safe diesel storage while eliminating tank corrosion contaminants from being introduced to your fuel system. With integrated fuel water separator and filter, the system is designed to help maintain clean and trouble free diesel supply to the engine for reliable trouble free operation.

- ✓ Pad-lockable diesel fill cap
- ✓ Fuel / Water separator
- ✓ Inline priming pump (w/ filter)
- ✓ Fuel pre-filter
- ✓ Fuel supply pump (w/ strainer)
- ✓ Fuel level sensor
- ✓ Low fuel shut down feature (programmable level)

Scheduled maintenance

Standard equipped with filters sized and designed to allow 500 hour service intervals under normal operating conditions. Extended time between services reduces down time and total cost of ownership of the unit over its lifetime.

- 500 Hour Service Interval:
 - Air filter
 - Oil filter
 - Fuel filter
 - ✓ Fuel / water separator
- 1000 Hour Service Interval:
 - Air filter
 - Oil filter
 - Fuel filter
 - ✓ Fuel / water separator
 - √ V-Belt

NOTE: Site specific operating conditions such as; poor fuel quality and low load profile may require more frequent service intervals.

Enclosure & Frame

The generator enclosure is designed for extreme applications to provide superior performance and reliability.

The enclosure is fabricated from galvaneal coated polyethylene which is powder coated for corrosion resistance. The enclosure and frame are fully sealed from the radiator to the back of the unit, providing a true 110% containment of all fluids.

- ✓ Galvanealed, powder coated enclosure
- Heavy duty base frame
- √ 110% fluid containment
- ✓ Larger 73 gallon, polyethylene fuel tank
- ✓ Convenient 2" NPT drain at rear of machine to clean out the containment frame
- ✓ Superior level of rain ingress protection and design features
- ✓ Pad-lockable doors and fuel cap
- Engine fluid plumbed to exterior of frame for ease of service
- Central lifting point
- Sound dampening material and design to allow quiet operation at 67 & 66 dB(A) respectively



Undercarriage

The QAS 25 and QAS 45 are available with two undercarriage alternatives, providing utmost flexibility in installation, site handling or towing. Both the skid frame and the trailer mount the same way and can be interchanged for versatility.

- Trailer:
 - ✓ Single axle
 - Available with hydraulic or electric brakes (optional no brakes available for the QAS 25 only)
 - ✓ DOT/Federal MVSS 49CFR571 approved light package and 7 flat blade RV style plug
 - Adjustable height pintle hitch (3" lunette)
 - √ 15" Rims w/ ST205/75D15 Tires for trailer use
 - Heavy Duty torsion axle rated at 3,500lbs w/ brakes 3,000 w/o brakes
 - ✓ Safety chains
 - Screw jack leveling, with pad foot, 3,000 lbs static capacity
 - ✓ Single point lifting structure
 - D-Ring Tie down points x4



- Sub-frame skid with integrated forklift pockets
- ✓ Heavy duty design for use in extreme conditions
- ✓ Frame is ¼" wider then machine to reduce damage from forklifts
- ✓ Built-in locations for straps or chains to secure the unit for transport
- ✓ Single point lifting structure



- Single axle trailer with hydraulic
- 2" or 2 5/16" ball hitches (shipped loose)
- Trailer stabilizer jacks
- Trailer mounted tool box
- Cold start kit (120V block heater, 0W40 synthetic engine oil)
- Battery charger (12V, 6A)
- Battery isolation switch (lockable)
- Heavy duty battery (800CCA Optima, Spiralcell AGM, Redtop)
- Inlet shutdown valve
- CSA approval
- External fuel quick connects (3 way valve, located inside of enclosure for spill containment and protection)
- Cam-Lok quick connections (5 x 400A)
- LoJack® (Stolen Vehicle Recovery System)
- Telematics system (DSE Webnet System)





Manufacturing & Environmental Standards

The QAS 25 & QAS 45 ID T4F are manufactured following stringent ISO 9001 regulations, and by a fully implemented Environmental Management System fulfilling ISO 14001 requirements.



Attention has been given to ensure minimum negative impact to the environment.

The QAS 25 & QAS 45 ID T4F meets all current US EPA, CARB and Environment Canada exhaust and noise emission directives.

Supplied Documentation

The unit is delivered with documentation regarding:

- Hard copies of the Atlas Copco Operators Safety and Instruction Manual, Atlas Copco Parts Book, Isuzu Engine Manual and Parts book, in English as well as electronic copies available on request.
- Warranty Registration card for engine and Atlas Copco Generators (Units must be registered upon receipt).

Warranty Coverage

Atlas Copco Generator: Warrantied to be free from defects with regard to material and workmanship for the period of eighteen (18) months from date of shipment from the factory, or twelve (12) months from date of initial startup, whichever occurs first, without limitation of running hours.

Isuzu Engine: Warranty from Isuzu Motors America Inc. Unit must be registered directly with Isuzu Motors America upon receipt to be eligible for warranty. Failure to register warranty upon initial startup may cause warranty claim delays or rejection of claim by Isuzu.

- One (1) years / unlimited hours or up to three (3) years / 3,000 hours of operation (whichever occurs first) *
- Two (2) years / 2,000 hours of operation (whichever occurs first) on all electrical, fuel system, and turbocharger components**
- Major Component Limited Warranty (MCW) for five (5) years / 5,000 hours (whichever occurs first) ***

Leroy Somer Alternator: Warrantied to be free from defects with regard to material and workmanship for the period of twenty seven (27) months from date of shipment from the factory, or twenty four (24) months from date of initial startup or 10,000 hours, whichever occurs first.

Extended Warranty Programs: Programs are available; please contact your local sales representative for more info.



^{*}Whichever occurs first. In the absence of a functional hour meter, the engine will be deemed to be in use for eight (8) hours per calendar day commencing from the start of the warranty period.

^{**} Coverage for all electrical and/or electronic (including factory-installed wiring harnesses), fuel system, and turbocharger components are limited to two (2) years or 2000 hours, whichever occurs first.

*** Major Component Limited Warranty (MCW) covers the following components only: cylinder block, cylinder head, crankshaft (excluding bearings), camshaft,

connecting rods (excluding bushings), flywheel and flywheel housing.