

# **G400WCU-3Q-T4F**

## **Diesel Rental Generator**

Serial Code: H36



### **Key Features**

- Designed and manufactured in an ISO9001-certified facility in Statesville, North Carolina, USA.
- Heavy duty mobile generator system designed for prime power operation in rental, construction and special events applications.
- Generator is CSA certified for electrical equipment per C22.2, No. 14.
- Transport Canada and B138 compliant fuel system.

Voltage	Frequency	Power	Prime Power Rating		
Configuration	(Hz)	Factor	kVA	kW	Current (A)
600/346V - 3Ø WYE	60	0.8	403	322	388
480/277V - 3Ø WYE	60	0.8	400	320	481
240/139V - 3Ø WYE	60	0.8	400	320	963
208/120V - 3Ø WYE	60	0.8	397	317	1103
240/120V - 1Ø ZIG ZAG	60	1.0	160	160	667
400/230V - 3Ø WYE	50	0.8	340	272	491

<sup>\*</sup> Note: Not all listed voltages are available on standard product. Some voltages may require selection of optional features.

#### Skidbase and Enclosure

- Package foundation is a heavy duty, oilfield-ready skidbase equipped with four-point tie downs.
- The skidbase is a fully bunded, Environmental Containment design, sized to contain at least 110% of fluid volume, to prevent any leakage of hazardous fluids from the package.
- Ducted air intakes ensure near-zero water ingression into the containment area, even during operation in the heaviest rain conditions
- The enclosure is constructed from corrosion-resistant galvannealed steel and coated with a multi-stage powder paint process for long life even in harsh environments.
- The enclosure panels are fitted with sound-absorbing acoustical material to help reduce noise for quiet operation in noise sensitive applications such as concerts, events and nighttime construction.
- Wide opening access doors are side hinged, providing easy access to service and maintenance points and are equipped with recessed, pad-lockable handles and safety latches to hold doors open during servicing.
- Package is equipped with a center-point lifting eye for safe, well-balanced hoisting, designed with a 5 x safety factor for the weight of a fully fueled unit with running gear.

#### **Diesel Engine**

- Heavy-duty Cummins diesel engine (EPA Tier 4-final) provides the optimum mix of performance and fuel economy.
- The Diesel Oxidation Catalyst (DOC), Diesel Particulate Filter (DPF) and Selective Catalyst Reduction (SCR) aftertreatment system meet the stringent NOx and particulate limits required by the EPA Tier 4-final emissions standards.
- Dual frequency capability allows operation at 50-hertz or 60-hertz with the flip of a switch.
- Electronically controlled engine provides isochronous frequency control and advanced diagnostic monitoring and protection.
- The engine generator assembly is mounted on fail-safe vibration isolators.
- Coolant and oil drains are piped to bulkhead fittings mounted on the enclosure and all filters and maintenance points are easily accessed for safe and easy servicing.
- Engines are globally supported by the engine OEM and Doosan Portable Power.

#### CoolBox+ Cooling System

- Doosan's CoolBox+ cooling system brings cool air into the enclosure through ducted inlet panels to ensure low noise levels.
- Cooling air flows through the package by an engine-driven pusher fan which moves airflow from the inlet panels, across the powertrain and through the heat exchangers before being exhausted through the roof outlets in the discharge plenum.
- The engine driven fan is equipped with a clutch to allow the fan to operate at variable speeds to optimize cooling system performance and maintain internal enclosure temperature at a broad range of ambient temperatures and load conditions.
- The CoolBox+ solution maximizes performance to achieve the lowest noise levels and minimum water ingression within a compact footprint.
- Doosan generators provide performance at the full prime power rating at ambient temperatures up to 104°F (40°C) without derating.

#### **Alternator**

- Leroy Somer alternators feature brushless excitation providing industry leading motor starting kVA and 300% overload capability.
- R450 automatic voltage regulator provides precision control of voltage level and fast response to load changes.
- Class H insulation with upgraded environmental coating for ultimate resistance to high temperature and humidity.
- A link board allows for easy configuration at most common voltages. The standard link board supports series wye and parallel wye configurations with optional link board available to support 120/240-1Ø configurations. A 480V/600V selector switch allows for operation at 600V 3-Ø without the need for a transformer.

#### **Control System**

- A complete array of operator-preferred analog gauges provide at-a-glance monitoring of vital engine and generator parameters.
- Solid state engine control module provides convenient, microprocessor-controlled startup at the push of a button and protects the generator system from an array of faults while providing the operator with indication of any faults on the LED display.
- Standard Run / Idle selector switch allows operators to start and warm up the generator at low engine speed to prevent excess engine wear when operating in cold climates.
- Engine Diagnostic Trouble Codes (DTCs) are displayed on the LCD screen, providing operators and technicians with a nu-

meric and text explanation of the fault code, minimizing the need for expensive hand-held code scanners.

- Standard remote Auto Start / Stop capability via two wire, closed contact logic, allows for connection to automatic transfer switchgear and other remote starting devices.
- Pad-lockable battery disconnect switch is mounted inside the enclosure.

#### **Power Connections**

- All controls and connection points are grouped at the rear of the unit for safety and operator convenience.
- Convenience receptacle panel includes individual branch circuit breakers.
- Standard camlock panel includes five panel-mounted sets of 400A female connectors to further expand connection capabilities.

#### **Fuel and DEF System**

- Single fuel tank sized for 20-hour runtime at full load is mounted within the skid base, providing double-wall protection.
- Fuel tank mounted low in frame and centered to ensure balanced lifting and low center of gravity.
- The fuel filler is located within the containment basin, minimizing possible spillage.
- Standard primary fuel / water separator and fine micron secondary fuel filter keep contaminates out of the system and increase reliability.
- Leak-proof fuel vents eliminate the potential for fuel purge during out-of-level conditions during transport and load / unload.
- Low fuel shutdown ensures the engine will not lose prime if it runs out of fuel.
- Diesel Exhaust Fluid (DEF) tank sized for a minimum of 20-hour runtime.

#### **Running Gear**

- Integrated running gear system mounts directly to generator skidbase providing an industry-best low center of gravity for safe, stable towing, on-road or off-road.
- Tandem axle torsion suspension with E-Z-Lube hub assemblies and electric brakes.
- All models feature high quality, grommet-mount lighting and meet Federal Motor Vehicle Safety Standards for lighting and conspicuity.
- Trailer-to-vehicle connector is a 7-pole round pin "Semi" SAE J560 plug with a high quality, jacketed wiring harness.
- All units are equipped with a 3" pintle eye, heavy-duty safety chains and a high-quality, heavy-duty jack stand.


#### **Options**

- Doosan models can be equipped with a broad array of optional equipment to meet the need of specific applications. Common selections include:
  - · Cold start system including engine coolant heater and battery pad warmers
  - Three-way fuel valve for connection to a remote fuel tank and external DEF fill-port with transfer pump control logic for connection to an external DEF supply tank.
  - · Battery charger
  - Running gear options including rear stabilizer jacks, drawbar-mounted tool box and spare tire.

#### Warranty

- All models are covered by a comprehensive limited warranty:
  - Package: 1 year / 3000 hours
  - Cummins engine: 1 year / unlimited hours or 2 years / 2000 hours
  - Leroy Somer alternator: 2 years / 4000 hours

#### **Operator Panel**



#### **Operator Panel Features**

- Tachometer: 0-3000 RPM scale 1.
- Oil Pressure: 0-150 PSI scale 2.
- Coolant Temperature: 100°-260°F scale Fuel Level: E-1/4-1/2-3/4-F scale
- 4.
- 5. Diesel Exhaust Fluid (DEF) Level: E-1/4-1/2-3/4-F scale
- 6. Control Power On / Off Switch
- Engine Compartment Cooling Fan Circuit Breakers 7.
- Alarm Silence Button (optional) 8.
- 9. Voltage Adjustment Control
- 10. Run / Idle Control Switch
- 11. TG410 Controller
- 12. Frequency-meter: 45-65 Hz scale
- 13. AC Ammeter: Dual scale: 0-600A @ 480V / 0-1200A @ 208V
- 14. AC Voltmeter: 0-600 V scale

(800) 633-5206 DoosanPortablePower.com

#### **TG410 Automatic Start Stop Controller**




#### **TG410 Genset Controller Features**

#### **Functionality**

- Automatic shutdowns and warnings
- Manual and remote AutoStart
- Engine speed adjustment
- Aftertreatment conditioning controls and status Icons Auto / Force / Inhibit
- SAE J1939 electronic engine communication
- Engine Fault Code Annunciation SPN / FMI / OC
- 150 Event Fault Log
- Isolated RS 485 Modbus communication capable
- NFPA 110 Level 1 capable
- Maintenance counter
- AutoStart on low battery capable
- Exerciser clock
- Automatic, inverse time delay overcurrent protection

#### **Form Factor**

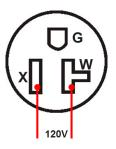
- 6-Button control
- 6-Line LCD Display with user adjustable contrast and temperature compensation from -4°F (-20°C) to 158°F (70°C)
- 1 Multicolor (Red/Yellow/Green) Status LED
- Front Gasket Seal for water ingress prevention to IP65 protection
- Conformal coated circuit board for protection against moisture and contaminants
- Rugged polycarbonate enclosure designed to survive extreme applications and abuse
- Controller functions in ambient conditions ranging from -40°F/C to 158°F (70°C)
- Meets or exceeds SAE J1113-11 with respect to electrical transients
- Meets or exceeds SAE J1455 with respect to vibration, thermal shock and cycling
- Meets or exceeds MIL-STD-461E with respect to electromagnetic compatibility
- Maximum 600V AC, true RMS sensing, +/- 1% full scale accuracy
- Current sensing, +/- 2% full scale accuracy



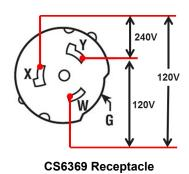
Engine Data					
Engine Manufacturer		Cummins			
Model Number		QSG12			
Prime Output @ 1800 RPM		475 bhp	354 kWm		
Standby Output @ 1800 RPM		513 bhp	382 kWm		
Prime Output @ 1500 RPM		458 bhp	341 kWm		
Standby Output @ 1500 RPM		472 bhp	352 kWm		
Engine Type		Four Cycle, Inline			
Engine Control		ECU			
Emissions Certification		EPA Tier 4 Final			
Number of Cylinders		6			
Aspiration		Turbocharged	/ Intercooled		
Aftertreatment Technology		Diesel Oxidation Catalyst (DOC) Selective Catalyst	/ Diesel Particulate Filter (DPF) /		
Bore × Stroke		5.2 x 5.7 in	132 x 144 mm		
Displacement		720 in <sup>3</sup>	11.8 L		
Compression Ratio		17:1			
Governor Type	Governor Type		Isochronous		
Speed Regulation Accuracy		+ / - 0.25% Steady State			
Single Step Load Acceptance		100%			
Cooling System		50% Glycol / 50% Water			
Charging Alternator Output		70 A			
DC System Voltage		24 V			
Battery Size / Output		2 × 8D / 1	1300 CCA		
Fluid Capacities		Gal	L		
Engine Crankcase Lubricant Capacit	ty	9	34		
Cooling System Capacity		10.3	40		
Usable Fuel Cell Capacity		470	1780		
Usable DEF Tank Capacity		46	174		
60Hz Fuel Consumption	Gal / h	L/h	Runtime Hrs		
@ 25% Load	5.8	22	81		
@ 50% Load	11.6	44	40.5		
@ 75% Load	17.4	66	27		
@ 100% Load	0% Load 23.2		20.2		
Reference Conditions					
Rated Ambient Temperature		-20°F—104°F	-29°C—40°C		
Minimum Starting Temperature (Standard)		0°F	-18°C		
Minimum Starting Temperature (w/ Cold Start Opt)		-20°F	-29°C		
Maximum Altitude					

Alternator Data				
Alternator Manufacturer	Leroy Somer			
Alternator Model	LSA 47.2 S5 C9			
Alternator Type	Four Pole Revolving Field			
Number of Leads	12			
Insulation Class	Н			
Winding Pitch	2/3			
Voltage Connection Method	Two-Position Link Board - Series Wye / Parallel Wye Optional Link Board—Zig Zag			
Excitation Method	Brushless w/ AREP			
Voltage Regulator Model	R450			
Voltage Regulation Accuracy	+/-0.5%			
Maximum Unbalance Load	25%			
Total Harmonic Distortion (THD)	<2.5% @ 0% Load			
Telephone Influence Factor (TIF)	<50			
Motor Starting Capability	480V	600V		
SkVA @ 20% Voltage Dip	470	760		
SkVA @ 25% Voltage Dip	650	1010		
SkVA @ 30% Voltage Dip	800	1320		
SkVA @ 35% Voltage Dip	1010	1610		

Power Connections	
Main Circuit Breaker Rating	1200 A
Overcurrent Trip Setpoint (240V-1Ø)	673 A
Overcurrent Trip Setpoint (208V-3Ø & 240V-3Ø)	1224 A
Overcurrent Trip Setpoint (240V-3Ø Delta)	N/A
Overcurrent Trip Setpoint (480V-3Ø)	534 A
Overcurrent Trip Setpoint (600V-3Ø)	431 A
20A—125V GFCI Duplex (NEMA 5-20R) Receptacles	2
50A—125/250V Temp Power (CS6369) Receptacles	3
400A-600V Camlock Connectors (Optional)	5 Sets
Terminal Board Maximum Cable Size (Bare Wire)	4 × AWG 2— 600MCM
Terminal Board Maximum Cable Lug Size	1/2 in (12.7 mm)



NEMA 5-20R Receptacle



Running Gear	To 49CFR571 requirements			
Gross Vehicle Weight Rating (GVWR)	17267 lb	7848 kg		
Gross Axle Weight Rating (GAWR)	15840 lb	7200 kg		
Configuration	Tandem Axle			
Suspension	Torsion			
Standard Brake System Configuration	Electric			
Tires	ST235/85R16, Radial			
Wheels	16" × 6", 8 lug on 6.5" bolt circle			
Track Width	72.5 in	1841 mm		
Lighting and Reflectors	Meets Federal/Canada Motor Vehicle Safety Standard 571.108			
Electrical Connection to Towing Vehicle	7-Pole Round SAE J560 Connector			
Standard Trailer Coupling	3" (78 mm) Pintle Eye			
Optional Trailer Coupling	2-5/16" Ball Coupler			
Hitch Height	4-Position Adjustment in— in			
Safety Chains	2 × 3/8" with slip hooks and safety latches			
Jack Stand Configuration	Fixed Mount, 10000 lb Capacity			

Package Data	With Running Gear		Skidmount	
Length (A)	241 in	6121 mm	180 in	4572 mm
Width (B)	83 in	2108 mm	59 in	1498 mm
Height (C)	115 in	2921 mm	96 in	2438 mm
Weight (Shipping)	11150 lb	5068 kg	10180 lb	4627 kg
Weight (Ready to Run)	15450 lb	7022 kg	14570 lb	6622 kg
Sound Level @ 23ft (7m), 100% Load	76 dB(A)			

